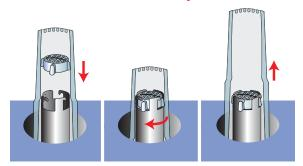
mPrep^m/s

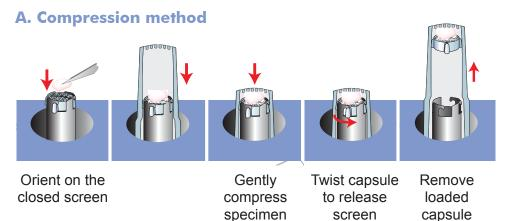
Quick Start — Oriented Specimens

1. Transfer screen from capsule to workstation.

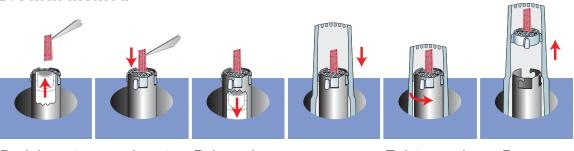


Twist capsule to lock screen

2. Load and orient specimen.



B. Pinch method



Push lever to open slot in screen

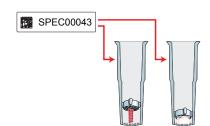
Insert specimen into slot

Release lever to close slot

Twist capsule to release screen

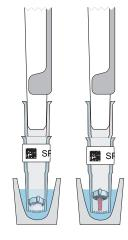
Remove loaded capsule

3. Label capsule and process specimen.





Apply label



Attach pipettor and process

